

industries

Trench convector F4V

Model **F4V** fits the best where **maximum** power and comfort is needed. Its heat exchanger has been designed for heating and cooling. This is possible thanks to our four pipe system, two pipes for heating and two pipes for cooling. Convector works on the basis of forced convection which is provided by 230 V tangencial fan. Mostlu it is used as main source of heat.









material of the duct





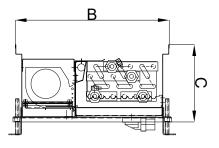


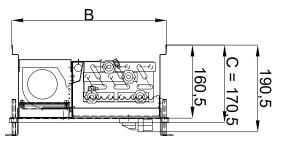
stainless steel

*special stainless steel AISI 316L for pool version upon request **duct from galvanized steel has condensate tray from stainless steel

material of the heat exchanger

Heat exhanger is made from copper pipes and aluminium lamellas varnished in RAL9005. The diameter of the pipes is 9,5 mm with 0,3 mm of thickness. Endings are with 1/2" connections.



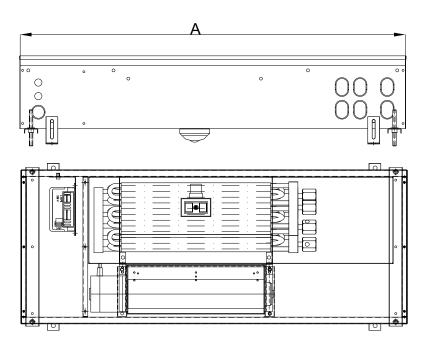


electricity connection

Fans work with 230 V EC and are controlled by 0-10 V. To connect the convector, you need a 24 V transformer and a 24 V thermostat with the possibility of 0-10 V control. Space for lectricity connection is covered by covering plate. Water connection and electrical connection are separated from each

technical data

Easy connection of 2 and more convectors together, max. operating pressure 10 bar, manual air vent, possible installation to double floor (upon the request), air inlets for external source of air can be installed (upon the request), tested in accordance with DIN EN 442.



water connection

Right and left connection is possible, needs to be specified. In standard there is a bottom drainage for condensation water, side drainage is possible upon the reguest. In case of bottom drainage additional 2 cm need to be added to the height. Standard drainage set is part of the delivery. Space for water connection is covered by covering plate. Watter pipes could be connected either from the front side or longitudial side.

standard delivery accessories

Height adjustment feet, raised floor height adjustment feet, rubber grommets for prepunched conection openings, flexible stainless steel hoses with seals, drainage set, chipboard cover (protection from the dust etc. during the construction work), struts (protection from deformation while pouring concrete floor).

		heat output [W] 75/65/20°C				cooling output [W] 16/18/27°C			and power l dB(A)	level	power consumption [W]
control voltage	$[\vee]$		3 6	9	3	6	9	3	6	9	
length A	[mm]	850 6	37 113	2 1415	174	309	386	22	30	41	25
		1200 12	274 226	64 2830	347	618	772	23	31	41	30
		1600 18	336	3 4204	516	918	1147	25	33	42	48
		2100 26	597 479	5 5994	736	1308	1635	25	35	45	50
		2400 32	296 586	60 7325	900	1599	1999	27	35	45	68
		2700 39	952 702	26 8782	1078	1917	2397	28	36	46	86